# The Analysis of Supplier Selection Method With Interdependent Criteria

## Imam Djati Widodo

Department of Industrial Engineering Islamic University of Indonesia, Yogyakarta, Indonesia Tel: (+62) 8122755363, Email:<u>imamdjati@uii.ac.id</u>

#### Budi Baharudin

Department of Mechanical Engineering Politeknik Negeri Batam, Batam, Indonesia Tel: (+62)8122211184, Email: 13baharudin@gmail.com

**Abstract.** Supplier selection process plays an important role in reducing the cost and time to market besides maintaining product quality. This paper presents the way of selecting the best suppliers with some interdependent criteria. Analytic Network Process (ANP) is applied for weighting criteria and selecting supplier. The research has 5 steps including identify criteria, structuring network model, data gathering, data processing, and result analysis. A case study in one of Indonesia oil and gas industry is used in this study. Six important criteria with 14 sub criteria and their relations are identified. Based on developed network model and pair comparison, the best supplier (supplier 1) is selected.

Keywords: Supplier selection, interdependent criteria, Analytic Network Process

# **1. INTRODUCTION**

Supply chain management, including the purchasing function and other important activities related between suppliers and distributors, is a substantial aspect of industrial business process. Hines (1997) stated that many successful organizations gained competitive advantage through their network of suppliers.

Purchasing, which have to get the raw materials, supplies and parts for the company, will have big role to the success of company because it influences to the production process and quality product. Mismanagement in purchasing will have serious impact to lead time, quality and service.

Supplier selection process, as part of purchasing, is essential to keep procurement process running well. A mid, et al (2011) emphasized that supplier selection was an important activity in procurement for achieving competitive advantage. It will effectively help the company to achieve the desired output. The lack of supplier selection of raw materials will have impact on company productivity. This is due to quality of the raw material will influence in the production process that can affect to the final product.

Companies generally have different requirements in supplier selection therefore the company will conduct periodic evaluations to ensure that the procurement of raw materials and suitable standards specified company. Some criteria and sub criteria are usually used to select suppliers.

Selection of suppliers is the problem of multi-criteria wherein each of the criteria used to have different interests and information on this case is not precisely known. Some multi criteria decision making method are usually applied, such as Preference Ranking Organization Method For Enrichment Evaluations (PROMETHEE), Technique for Order Preference by Similarity to Ideal Solution (*TOPSIS*), and Analytical Hierarchy Process (AHP).

However, in many cases there are interdependencies and feedback criteria among criteria. These cannot be solved by using AHP, *Promethee, and TOPSIS*. ANP is a practical tool for handling the interdependencies.

This paper will analyze a supplier selection case in an Indonesia petroleum industry.

## 2. LITERATURE STUDY

Many discrete multi criteria decision making (MCDM) methodologies have been developed and proposed, utilizing numerous numerical and empirical methods. AHP, developed by Thomas L. Saaty in 1980, is one of important and popular techniques used by the researchers and practitioners. Some of the researchers have proposed AHP to deal with the supplier selection problem (Chan and Chan, 2004; Liu and Haim, 2005; and Ramanathan, 2007). Some researchers also applied AHP for sustainable energy policy decisions (Pohekar & Ramachandran, 2004).

ANP was developed by Saaty in 1996 as response of some AHP weaknesses. This method is becoming the first mu lti criteria mathematical theory that can deal systematically with dependence and feedback and reveals the composite weights through the calculations using the supermatrix phenomena (Bayazit, 2006). ANP has been widely applied to support decision making in many fields such as manufacturing strategy (Görener, 2012; Theiben & Spinier, 2014), balance scorecard (Boj, e al, 2014; Cheng et al, 2011, Yüksel & Dağdeviren, 2010), supplies selection (Sadeghi, et al, 2011; Dargi et al, 2014) and project and building ( Cheng & Li, 2005,2007).

There are four steps to apply ANP, namely (Saaty, 1996): **Step 1:** defining problem and structuring network model. ANP applies feedback structure that does not have the linear top-to-bottom form of a hierarchy but it looks like a network, with cycles connecting its components of elements.

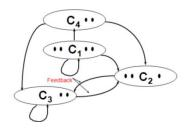


Figure 1: Feedback structure


**Step 2:** running pairwise comparisons. Interdependencies among criteria of a cluster must also be examined pairwise; the influence of each element on other elements can be represented by an eigenvector. The relative importance values are determined with Saaty's scale.

Intensity of importance	Explanation		
1	Two criterion contribute equally to the objective		
3	Experience and judgement slightly favor one over another		
5	Experience and judgment strongly favor one over another		
7	Criterion is strongly favored and its dominance is demonstrated in practice		
9 Importance of one over another affirmed on the highest possible or			
2, 4, 6, 8	Used to represent compromise between the priorities listed above		

Figure 2. The Saaty's scale of relative importance values

**Step 3**: formulating Supermatrix. As a result, a supermatrix is actually a partitioned matrix, where each matrix segment represents a relationship between two clusters in a system. There are three Supermatrix being calculated namely unweighted, weighted and limit supermatrix. Unweighted Supermatrix is to determine local priorities weight which do not consider their inter-cluster comparison (group matrix).

Weighted supermatrix considers comparison among clusters (matrix group). Supermatrik weighted supermatrix is obtained. Limit supermatrik is obtained by adding up all the value in a cell in one row of supermatrik weighted divided by the number of existing cells.



**Step 4**: Synthesizing the criteria and alternatives' priorities and selection of the best alternatives

#### **3. METHODOLOGY**

This paper implements 5 steps to reach the final result in supplier selection process. Literature study is performed to understand the problem based on theoretical and some experienced implementation. The first step is to identify the criteria used in the selection supplier in accordance with the company's goals. This phase is done through brainstorming and focus group activity with the stakeholders. Secondly, based on criteria identified, a network model is structured. Deep discussion with the stakeholder is performed to determine the relationship of dependence among the criteria. Then, network model is performed. Relationships affect among criteria illustrated with arrows. Interdependency between the two criteria referred to outer dependence is illustrated with two arrows while the inner dependence is illustrated by loop.

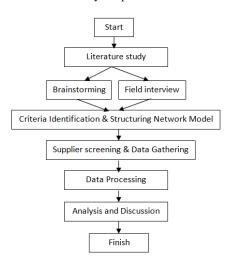


Figure 4: Research Flowchart

Third step is to get data. It is started by screening "feasible supplier" and respondent. Pairwise comparisons among criteria, sub criteria and alternatives are performed. The respondent must be an expert in the field and understand the integrated business process besides he/she has the responsibility for supplier selection decision.

The forth step is processing data questionnaire pairwise comparisons. The result of the fourth stage produces weight local and global weights to see how much the influence of the criteria used for the selection of suppliers. Super decisions software is used to help the computation. And the last step is to analyze the result and decision making.

A Plate supplier selection in Oil and Gas firm will be used as a case study to describe the process. Two senior purchasing manager are involved as expert in this research.

## 4. RESULT AND DISCUSSION

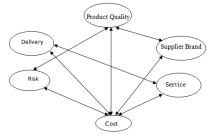
Based on brainstorming and deep discussion with stakeholders, six important criteria with 14 sub criteria are identified.

No	Criteria	Sub Criteria	
1	Delivery	On Time Delivery	
		Delivery Lead Time	
		Delivery Capacity	
2	Services	Reliability	
		Empathy	
		Responsiveness	
		Service Assurance	
3	Product Quality	Product Performance	
		Durability	
		Conformance	
4	Supplier Brand	Reputation	
5	Cost	Price	
		Logistic cost	
6	Risk	Failure	

Table 1: Identified Criteria and sub criteria

Based on some criteria and sub criteria identified and their relations, a structured network is showed in Figure 4. Cost and quality correlate with other criteria. This condition cannot be accommodated by AHP method.

Data gathering are started by selecting the experts that will evaluate and score pair comparison. Two experts from the firm are selecting and giving scores. Geometric average is applied to calculating the score.



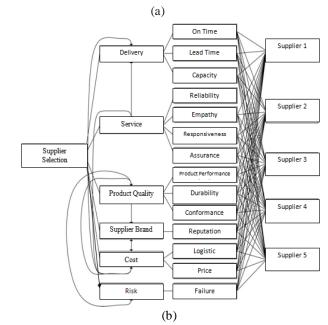


Figure 4: Relation (a)among Criteria (b) criteria/sub-Criteria

Priority weight of all criteria is obtained from pairwise comparison (Table 2). It shows that delivery is the most important criteria. It is followed by risk and cost.

10		lan Phoney	Scoles of Chiefia/s	sub efficina	
No	Criteria	Criteria	Sub Criteria	Sub Criteria	
		weight		Weight	
	Delivery		On Time Delivery	0.124	
1		0.473	Delivery Lead	0.645	
1		0.475	Time	0.043	
			Delivery Capacity	0.231	
	Services		Reliability	0.542	
2		0.063	Empathy	0.130	
2		0.065	Responsiveness	0.069	
			Service Assurance	0.258	
	Product Quality	0.063	Product	0.380	
3			Performance	0.380	
3			Durability	0.380	
			Conformance	0.239	
4	Supplier	0.063	Reputation	1.000	
4	Brand	0.005		1.000	
5	Cost	0.168	Price	0.521	
5	Cost		Logistic cost	0.479	
6	Risk	0.169	Failure	1.000	

Table 2: Overall Priority Scores of Criteria/sub criteria

Local priorities are then calculated based on criteria weight. The weights of the local priorities are the result of the normalization of pairwise comparison matrices and will be incorporated into unweighted supermatrik. Table 3 shows the local priority of suppliers for each criteria.

No	Criteria	Sub Criteria	Supplier 1	Supplier 2	Supplier 3	Supplier 4	Supplier 5
1	Delivery	On Time Delivery	0.2783	0.0505	0.0505	0.5702	0.0505
		Delivery Lead Time	0.6364	0.0909	0.0909	0.0909	0.0909
		Delivery Capacity	0.5556	0.1111	0.1111	0.1111	0.1111
	Services	Reliability	0.2783	0.0505	0.0505	0.5702	0.0505
2		Empathy	0.6364	0.0909	0.0909	0.0909	0.0909
2		Responsiveness	0.5556	0.1111	0.1111	0.1111	0.1111
		Service Assurance	0.2783	0.0505	0.0505	0.5702	0.0505
	Product Quality	Product Performance	0.6364	0.0909	0.0909	0.0909	0.0909
3		Durability	0.5556	0.1111	0.1111	0.1111	0.1111
		Conformance	0.2783	0.0505	0.0505	0.5702	0.0505
4	Supplier Brand	Reputation	0.6364	0.0909	0.0909	0.0909	0.0909
5	Cost	Price	0.5556	0.1111	0.1111	0.1111	0.1111
5		Logistic Cost	0.2783	0.0505	0.0505	0.5702	0.0505
6	Risk	Failure	0.6364	0.0909	0.0909	0.0909	0.0909

Table 2: Local Priority Weight Comparison among Alternatives Based on Criteria

Limiting Supermatrix has stable priority of all criteria. Based on this, the priority of all criteria and alternative extracted and normalized. The priority of all criteria in limiting matrix is normalized for each cluster. The final priority is obtained (Table 3)

Table 3 Priority-normalized by cluster

No	Criteria	Sub Criteria Priority- normaliza	
			by cluster
1	Delivery	On Time Delivery	0124
		Delivery Lead Time	0.616
		Delivery Capacity	0.260
2	Services	Reliability	0.563
		Empathy	0.125
		Responsiveness	0.061
		Service Assurance	0.251
3	Product	Product	0.605
	Quality	Performance	
		Durability	0.133
		Conformance	0.262
4	Supplier	Reputation	1

	Brand		
5	Cost	Price	0.167
		Logistic cost	0.833
6	Risk	Failure	1

Based on the weighting values obtained, priority analysis is performed. Table 4 shows the final rank of all alternatives

Table 4: Final Rank of Supplier

Alternative	Score	Normalized	Rank
Supplier 1	0.5515	0,5515	1
Supplier 2	0,1059	0,1059	5
Supplier 3	0,1097	0,1097	4
Supplier 4	0,1200	0,1200	2
Supplier 5	0,1127	0,1127	3

Supplier 1 is the best supplier because it has highest score accumulated from all criteria.

## Conclusion

The problem of supplier selection with interdependent criteria can be successfully solved by implemented ANP method. It can accommodate all relation among criteria and sub criteria. For the case study, delivery is the most important criterion compared to others. Moreover, the most important sub criterion is delivery lead time. Finally, supplier 1 is recommended to be selected because it has highest total score for all the criteria.

## REFERENCES

- Amid, A., Ghodsypour, S. H., and O'Brien, C. (2011) A.,Weighted Max-Min Model for Fuzzy Multi-Objective Supplier Selection in a Supply Chain, *International Journal Production Economics*, 131, 139– 145.
- Bayazit, O., Use of Analytical Network Process in Vendor Selection Decisions, (2006) An International Journal, 13(5), 566-579.
- Boj, J., Rodrigues, R., Saiz, J. a., (2014), An ANP Multi Criteria based methodology to link Intangible and Organization performance in a Balance Scorecard Context, *Decision Support System*, 68, 98-110
- Chan, F.T.S., Chan, H.K. (2004). Development of the supplier selection model – a case study in the advanced technology industry. In: Proceedings of the Institution of Mechanical Engineers Part B – Journal of Engineering Manufacture, 218(12), 1807–1824.
- Cheng, E.W.L., Li, H. (2005). Analytic Network Process Applied to Project Selection. *Journal of Construction Engineering and Management*, April 459-466.
- Cheng, E.W.L., Li, H. (2007). Application of ANP in process models: An example of strategic partnering. *Building and Environment*, Vol. 42, No. 1, pp. 278-287.
- Cheng, F., Hsu, T., Tzeng, G., (2011), A Balance Scorecard approach to establish a performance evaluation and relationship model for hot spring hotel based on hybrid MCDM model combining DEMATEL and ANP, *International Journal of Hospitality Management*, 30,4, 908-932
- Dargi, A., Anjomshoae, A., Galankashi, M., Memari, A., Masine, (2014), Supplier Selection: A Fuzzy-ANP Approach, *Procedia Computer Science*, 31, 691-700
- Görener, A, (2012), Comparing AHP and ANP: An Application of Strategic Decisions Making in a Manufacturing Company, *International Journal of Business and Social Science*, 3, 11, 194-208
- Hines, P. (1997). Toyota supplier system in Japan & the UK.
  In: Proceedings of the Third International Symposium on Logistics, University of Padua, Padua, pp. 87–96.

- Liu, F.H.F., Hai, H.L. (2005). The voting analytic hierarchy process method for selecting supplier. *International Journal of Production Economics*, 97(3), 308–317.
- Pohekar S.D & Ramachandran M (2004) Application of multi-criteria decision making to sustainable energy planning—a review. *Renew Sustain Energy Rev* 81:365–381
- Ramanathan, R. (2007). Supplier selection problem: Integrating DEA with the approaches of total cost of ownership and AHP. Supply Chain Management: An International Journal, 12(4), 258–261.
- Saaty, T.L. (1996). Decision Making with Feedback: The Analytical Network Process. RWS Publications, Pittsburg.
- Sadeghi, M., Rashidzadeh, M., Soukhakian, M., Using Analytic Network Process In A Group Decision-Making For Supplier Selection, *Informatica*, 2012, 23, 4, 621– 643
- Theiben, S. & Spiner S., (2014), strategic analysis of manufacturer-supplier partnership: an ANP model for Collaborative CO2 reduction management, *European Journal of Operation Reseach*, 384-397
- Yuskel, I., & Dagdevirer, M., (2010), Using the Fuzzy analytic Network Process (ANP) for Balance Scorecard (BSC): A Case Study for A Manufacturing Firm, *Expert System with Application*, 32, 2, 1270-1278